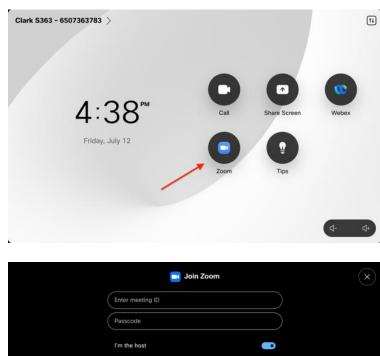
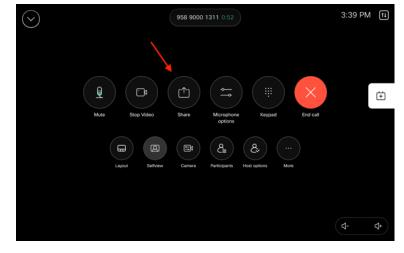
To start a Zoom meeting?

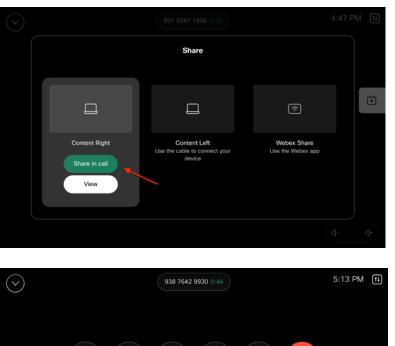


Connect your laptop to the HDMI adapter (if sharing presentation) and tap the **Zoom** icon

📑 Join Zoom	×
Enter meeting ID	
Passcode	
I'm the host	
Host Key	
nioL	
⑦ Find meeting information	

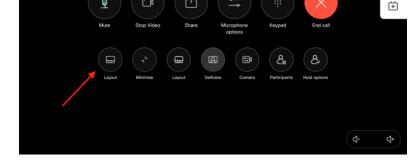
Type in your Zoom **meeting ID** and **Passcode** and tap **Join**





Tap "Share" to share presentation

When ready, tap **"Share in call"** within Content Right panel to share presentation



You can change the presentation layout by selecting **"Layout"** and then selecting **"Focus"**

\searrow			938 7642	9930 0:46			5:13 PM	=
		¢٦		,		×		ŧ
	Mute	Stop Video	Share	Microphone options	Keypad	End call		
	Layout			A Camera	Rem Participants	A Host options		
							\$-	₫+

You can disable the screen camera Picture-In-Picture (PIP) option by selecting **"SelfView"** and then unchecking **"Show Selfview"**